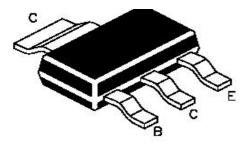


NPN SILICON PLANAR EPITAXIAL TRANSISTOR



PZTA42

SOT-223 Formed SMD Package

For use in Telephony and Professional Communication Equipment

Complementary PZTA92

ABSOLUTE MAXIMUM RATINGS (T_a=25°C unless specified otherwise)

DESCRIPTION	SYMBOL	VALUE	UNITS
Collector Base Voltage	V _{CBO}	300	V
Collector Emitter Voltage	V _{CEO}	300	V
Emitter Base Voltage	V _{EBO}	6.0	V
Collector Current (DC)	Ι _C	100	mA
Collector Current Peak	I _{CM}	200	mA
Base Current Peak	I _{BM}	100	mA
Power Dissipation upto T _{amb} =25°C	*P _D	1.2	W
Storage Temperature	T _{stg}	- 65 to +150	°C
Junction Temperature	Тj	150	°C
Operating Ambient Temperature	T _{amb}	- 65 to +150	°C

THERMAL RESISTANCE

From junction to ambient	*R _{th (j-a)}	104	K/W
From junction to soldering point	R _{th (j-a)}	23	K/W

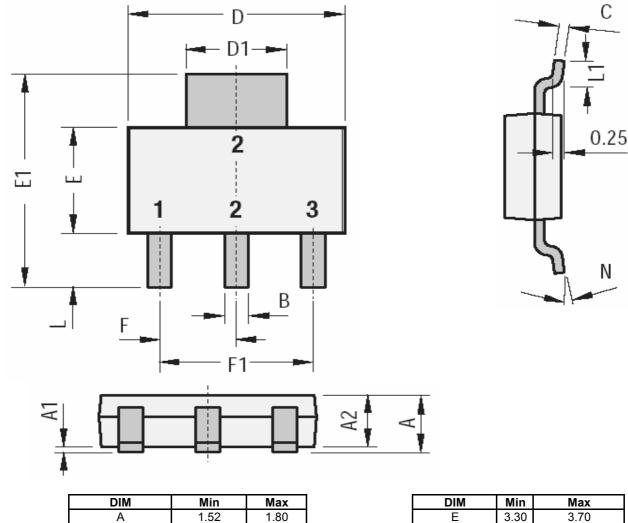
* Device Mounted on printed circuit board, single sided copper, tinplated, mounting pad for collector 1 cm².

ABSOLUTE MAXIMUM RATINGS (T_{amb}=25°C unless specified otherwise)

		-				
DESCRIPTION	SYMBOL	TEST CONDITION	MIN	TYP	MAX	UNITS
Collector Cut Off Current	I _{CBO}	V _{CB} =200V, I _E =0			20	nA
Emitter Cut Off Current	I _{EBO}	V _{EB} =6V, I _C =0			100	nA
DC Current Gain	h _{FE}	I _C =1mA, V _{CE} =10V	25			
		I _C =10mA, V _{CE} =10V	40			
		$I_C=30mA$, $V_{CE}=10V$	40			
Collector Emitter Saturation Voltage	V _{CE (sat)}	I _C =20mA, I _B =2mA			0.5	V
Base Emitter Saturation Voltage	V _{BE (sat)}	I _C =20mA, I _B =2mA			0.9	V
Feedback Capacitance	C _{re}	V _{CB} =20V, f=1MHz			3.0	pF
Transition Frequency	f _T	I_C =10mA, V_{CE} =20V,f=100MHz	50			MHz

SOT-223 Formed SMD Package






DIM	Min	Max
А	1.52	1.80
A1	0.02	0.10
A2	1.50	1.70
В	0.61	0.81
С	0.25	0.35
D	6.30	6.70
D1	2.90	3.10

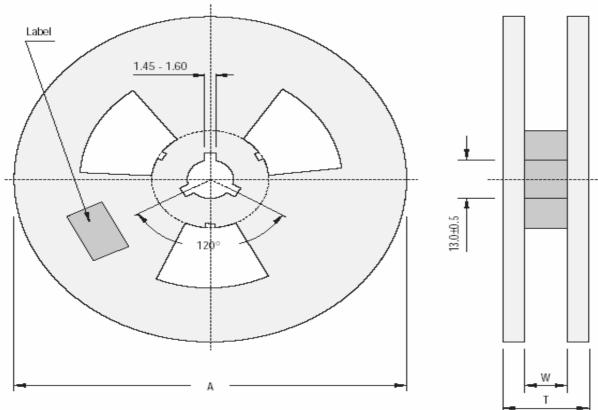
DIM	Min	Max		
E	3.30	3.70		
E1	6.70 7.30			
F	2.30 Тур			
F1	4.50	4.70		
L	1.76 Typ			
L1	0.90			
Ν	0.00	10.00		

All Dimensions are in mm



PZTA42Rev011104E

SOT-223



Reel Dimensions and Components/Reel for SMD Package

Reel Specifications						
	Таре	Reel Dia.	Inside	Reel		
Package	Width		Thickness	Thickness		
		A - Max	W	T - max		
SOT-223	12	180	12.4 ± 2	18.4		
	12	330	12.4 ± 2	18.4		

All Dimensions are in mm

Packaging Information

Package/	Packaging Type	Std. Packing	Inner Carton				Outer Carton		
Case Type		Qty	Qty	Size L x W x H	Gross Weight	Qty	Size L x W x H	Gross Weight	
				(cm)	(Kg)		(cm)	(Kg)	
SOT-223	T&R	1,000							
301-223	T & R	4,000							

T & R: Tape and Reel

Component Disposal Instructions

- 1. CDIL Semiconductor Devices are RoHS compliant, customers are requested to please dispose as per prevailing Environmental Legislation of their Country.
- 2. In Europe, please dispose as per EU Directive 2002/96/EC on Waste Electrical and Electronic Equipment (WEEE).

SOT-223 Formed SMD Package

Disclaimer

The product information and the selection guides facilitate selection of the CDIL's Semiconductor Device(s) best suited for application in your product(s) as per your requirement. It is recommended that you completely review our Data Sheet(s) so as to confirm that the Device(s) meet functionality parameters for your application. The information furnished in the Data Sheet and on the CDIL Web Site/CD are believed to be accurate and reliable. CDIL however, does not assume responsibility for inaccuracies or incomplete information. Furthermore, CDIL does not assume liability whatsoever, arising out of the application or use of any CDIL product; neither does it convey any license under its patent rights nor rights of others. These products are not designed for use in life saving/support appliances or systems. CDIL customers selling these products (either as individual Discrete Semiconductor Devices or incorporated in their end products), in any life saving/support appliances or systems or applications do so at their own risk and CDIL will not be responsible for any damages resulting from such sale(s).

CDIL strives for continuous improvement and reserves the right to change the specifications of its products without prior notice.



CDIL is a registered Trademark of **Continental Device India Limited** C-120 Naraina Industrial Area, New Delhi 110 028, India. Telephone + 91-11-2579 6150, 4141 1112 Fax + 91-11-2579 5290, 4141 1119 email@cdil.com www.cdilsemi.com

PZTA42Rev011104E